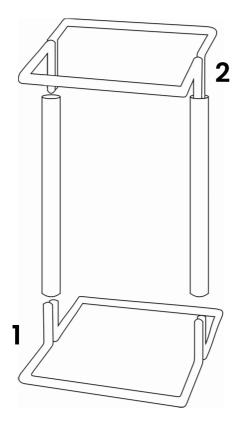
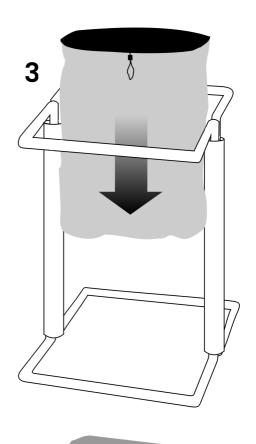
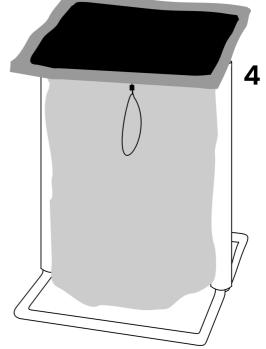
INSTRUCTIONS FOR GARDEN BAG FRAME ASSEMBLY





- 1. Put the two larger base frames into the upright tubes.
- 2. Put the two smaller top frames into the upright tubes.
- 3. Place your bag inside the fram and fold the top of the bag over the top frame.
- 4. Pull the drawstring in tight.





www.greenwaste.nz